

Monetary Policy Forum 3/2023

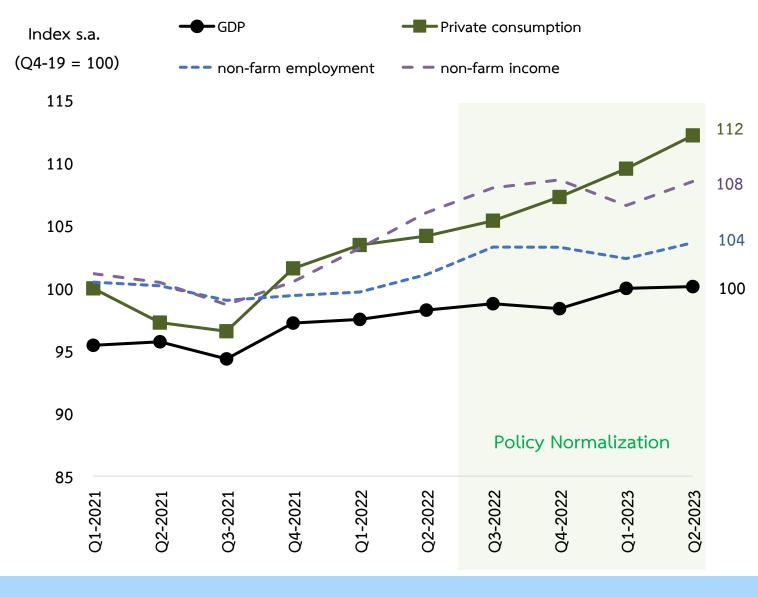
11 October 2023



(Economic projections as of 27 September 2023)



The Thai economy continued to recover



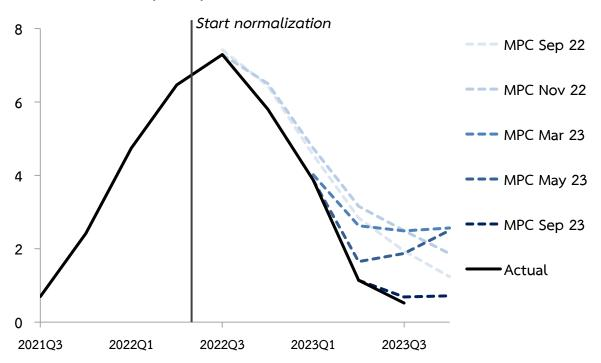
Million persons	Before normalization	Current
Foreign tourist arrivals	5.7 (Jan-Sep 22)	20.0 (Jan-Sep 23)
Unemployment and underemployment	6.2 (worst point: Q2-20)	2.6 (Q2-23)



Inflation temporarily rose and subsequently declined as expected, at a faster pace than in other countries

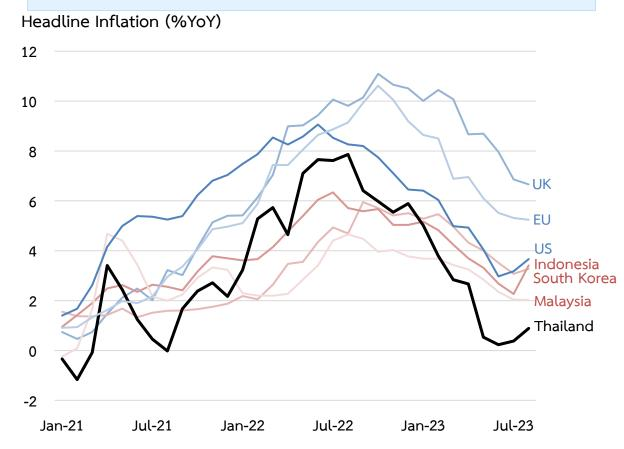
Headline inflation has declined as expected

Headline Inflation (%YoY)



Source: Ministry of Commerce

Thailand has experienced faster disinflation than other countries

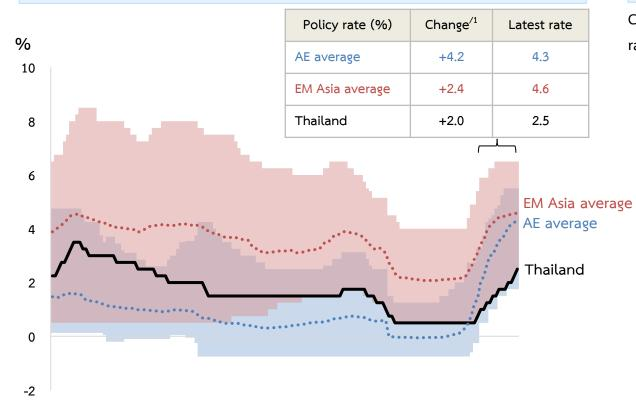


Source: Ministry of Commerce, Bank for International Settlements



Gradual and measured normalization has brought the policy rate to the neutral level

Thailand's policy rate has gradually increased ...



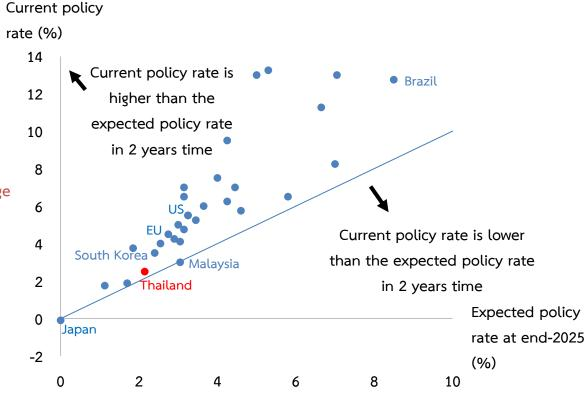
2011 2012 2013 2014 2015 2016 2017 2018 2019 2020 2021 2022 2023

■ AE Countries (Excl. Japan) ■ EM Asia

Note: ^{/1} Change since the Fed' first policy rate hike in March 2022

AE Countries (Excl. JP): AU CA CH DK EA NO NZ US UK SE | EM Asia Countries: CN HK ID IN KR MY PH

... without overshooting the neutral level



Note: Expected policy rate at end-2025 from Bloomberg Consensus

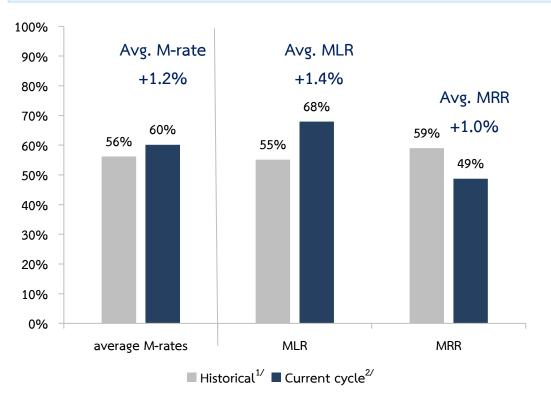
Source: Bloomberg

Source: Bank for International Settlements 3/23



Monetary policy transmission was comparable to past episodes. Private credit has continued to expand.

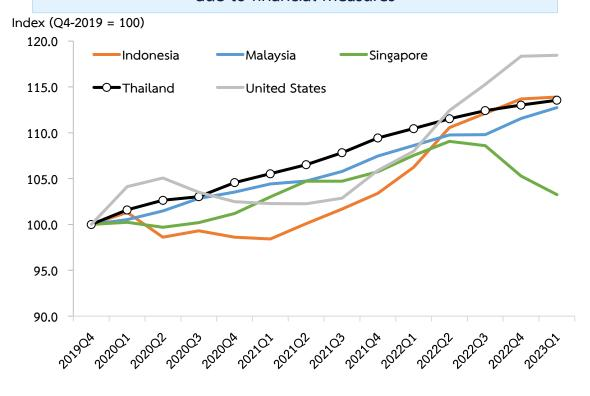
Commercial banks passed on interest rate costs to retail borrowers (MRR) to a lesser extent than to large corporates (MLR)



Note: 1/ Average values during periods 2004 – 2006, and 2010 - 2011

2/ Average values weighted by loan outstanding of each commercial bank, excluding effects of FIDF fee adjustments (Data as of 6 October 2023)

Private credit in Thailand has continued to expand during the COVID-19 pandemic at a higher rate than in other countries due to financial measures



Note: Private credit = business credit + household credit Source: Bank for International Settlements and BOT calculations



The Thai economy overall continued to recover in 2023, albeit at a slower pace due to soft external demand. Growth should pick up in 2024.



The Thai economy is expected to grow 2.8% in 2023 and 4.4% in 2024.

Growth would pick up in 2024 supported by several factors and would gain additional impetus from government economic policies.

Real GDP	
Index (2018 = 100) 115	
	cast period
105	
100	
95	
2018 2019 2020 2021 2022 2023 2024	2025

Growth (%YoY)	2022*	2023	2024
GDP Growth	2.6	2.8 (3.6)	4.4 (3.8)
Domestic Demand	4.1	3.2 (2.5)	4.1 (3.2)
Private Consumption	6.3	6.1 (4.4)	4.6 (2.9)
Private Investment	5.1	1.0 (1.7)	4.9 (4.9)
Government Consumption	0.2	-3.1 (-2.8)	1.4 (1.1)
Government Investment	-4.9	1.3 (2.5)	4.8 (6.8)
Export volume of goods and services	6.8	3.8 (7.3)	6.7 (6.7)
Import volume of goods and services	4.1	-0.1 (0.9)	6.3 (5.5)
Current Account (billion U.S. dollars)	-14.7	5.0 (6.0)	10.0 (12.5)
Value of merchandise exports (%YoY)	5.4	-1.7 (-0.1)	4.2 (3.6)
Value of merchandise imports (%YoY)	14.0	-0.1 (0.7)	4.1 (4.2)
Number of foreign tourists (million persons)	11.2	28.5 (29.0)	35.0 (35.5)

Note: * = outturn; () = previous forecast from Monetary Policy Report Q2-2023

Source: NESDC and BOT forecast

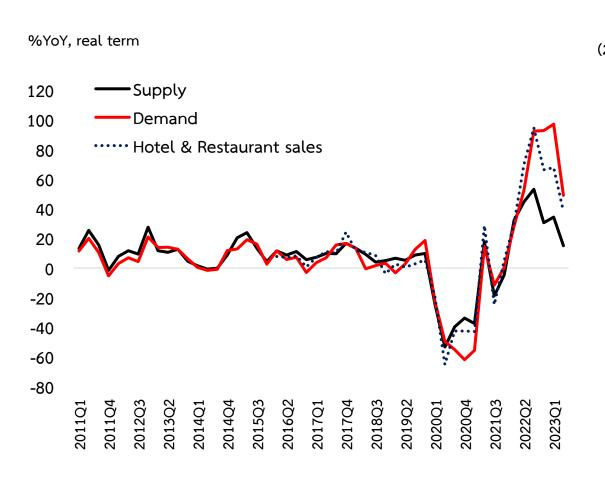


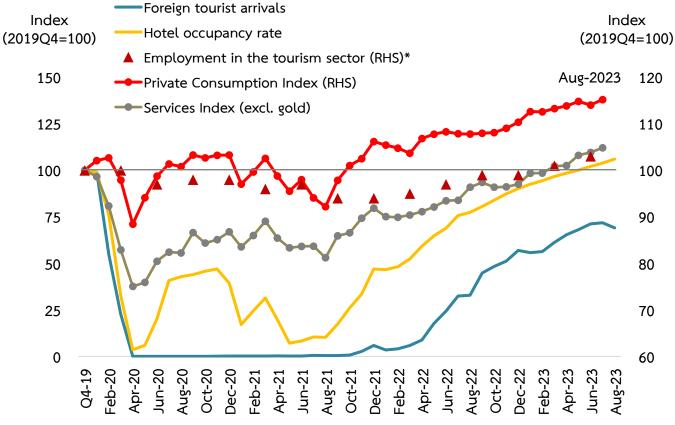
GDP in 2023 softened from lower-than-expected Q2-23 services sector outturn,

but other consumption and services indicators show continued expansion

GDP and Hotel & restaurant sales (from VAT)

Other services sector indicators





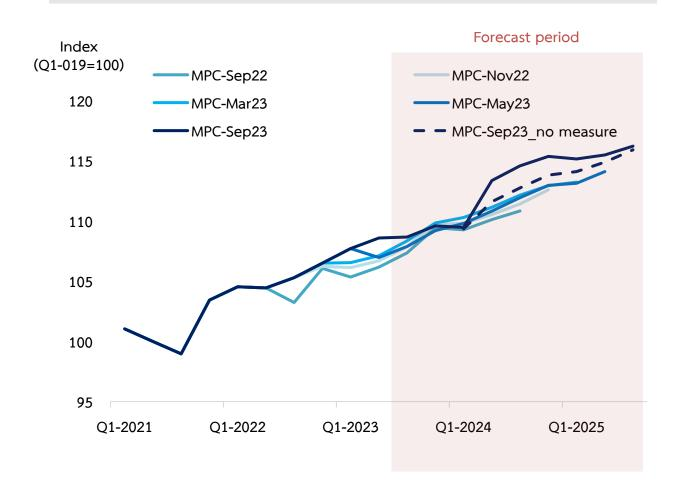
Source: Ministry of Tourism and Sports, BOT calculations / *Data is as of August 2023

Note: Employment in the tourism sector includes self-employed workers and employees (quarterly data)



with additional impetus from government economic policies

Domestic demand (real terms, seasonally adjusted)



Tourism sector should continue to recover, albeit slightly slower due to

lower-than-expected Chinese tourist arrivals. Other foreign tourist numbers indicate a strong recovery.

Foreign tourist arrivals and tourism receipt



Foreign tourist arrivals forecast

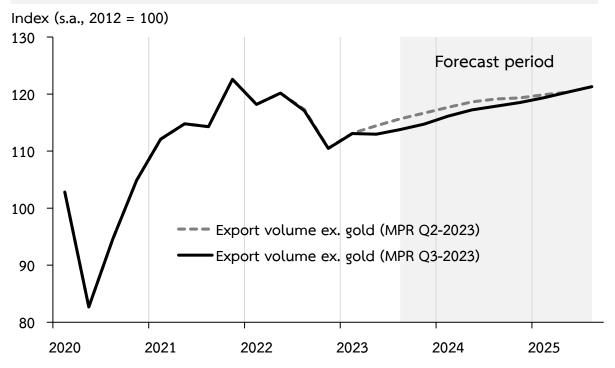
	2022*	2023		2024	
		MPR Q2/2023	MPR Q3/2023	MPR Q2/2023	MPR Q3/2023
Million persons	11.2	29.0	28.5	35.5	35.0
% of 2019 value	28%	73%	72%	89%	88%
- o/w China	2%	50%	35%	85%	67%
- o/w Non-China	38%	81%	86%	91%	95%

Note: * = outturn; () = previous forecast from Monetary Policy Report Q2-2023



driven by a turnaround in global electronics cycle and gradual recovery in global goods demand

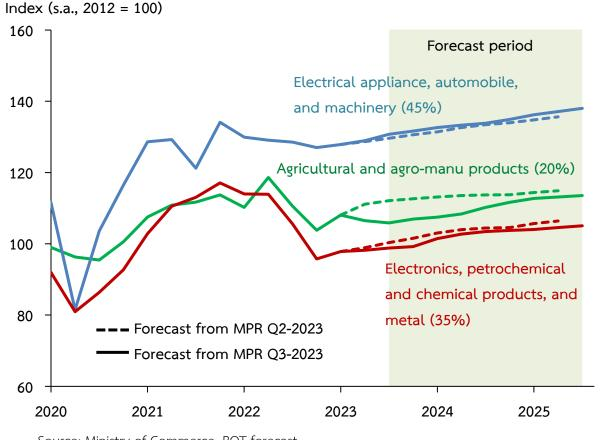
Projected merchandise exports (ex. gold)



Growth (%YoY)	Export value	Export volume
2023	-1.7 (-0.1)	-2.7 (-1.2)
2024	4.2 (3.6)	3.5 (3.0)

Note: () = previous forecast from Monetary Policy Report Q2-2023

Projected merchandise exports by product group



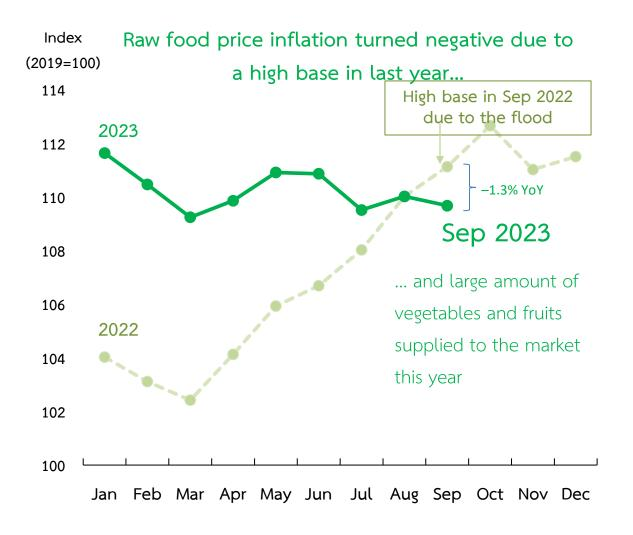
Note: () = share of total merchandise exports

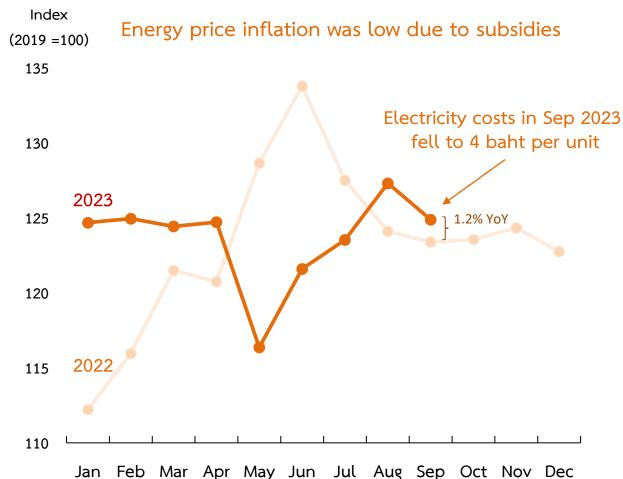


For the rest of 2023, inflation is expected to remain low from the high base effect and specific factors. Looking ahead, headline inflation is projected to gradually increase and remain within the target range. However, upside risks to inflation should be monitored.



partly due to the high base effect, supply-side factors, and government subsidies

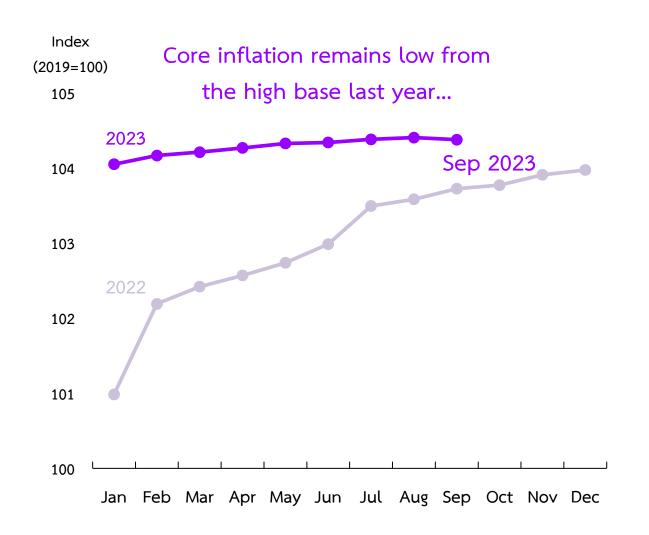


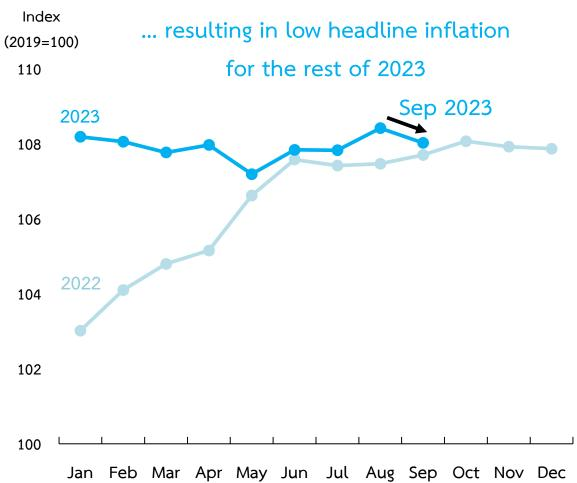




Core and headline inflation

would remain low for the rest of 2023



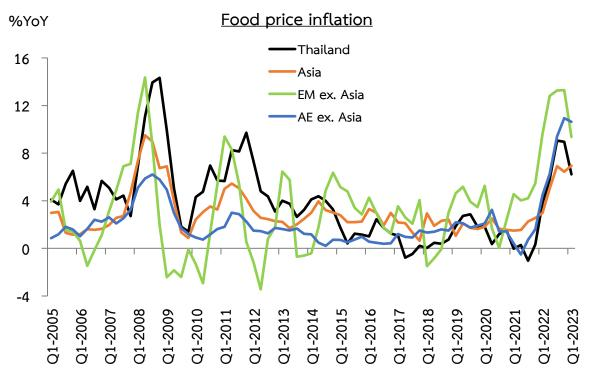




Inflation in 2024 would be higher than this year.

The impact of El Niño on food prices and demand-side pressures should be attentive.

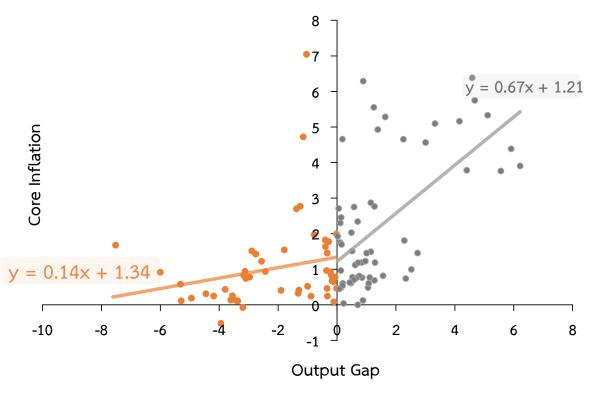
Global and domestic food prices would remain high and are subject to risks stemming from El Niño.



Note: Asia includes China, Japan, Taiwan, Singapore, South Korea, Philippines, Indonesia, and Malaysia / EM ex. Asia includes Mexico, Russia, Brazil, Bulgaria, and Poland / AE ex. Asia includes US, UK, Canada, Australia, New Zealand, France, Sweden, Switzerland, Netherlands, Ireland, Norway, and Israel Source: CEIC, BOT calculation

Demand-pull inflationary pressure could mount due to a strong expansion in demand

Core Inflation and Output Gap (1993-2021)



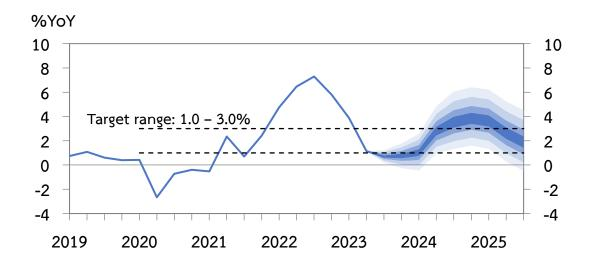
Note: scatter plot representing relationship between core inflation (%YoY) and the output gap (%) (output gap of each data point is the average value across 4 quarters)

Source: BOT calculation 14/23



Inflation is projected to remain within the target range over the medium term albeit with upside risks

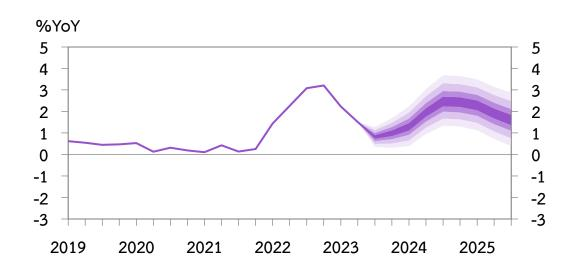
Headline inflation forecast



Upside risks

- Demand-pull inflationary pressure could mount due to the economic expansion and the government's economic policies
- El Niño could be more severe than expected and result in more cost-passthrough from businesses to consumers

Core inflation forecast



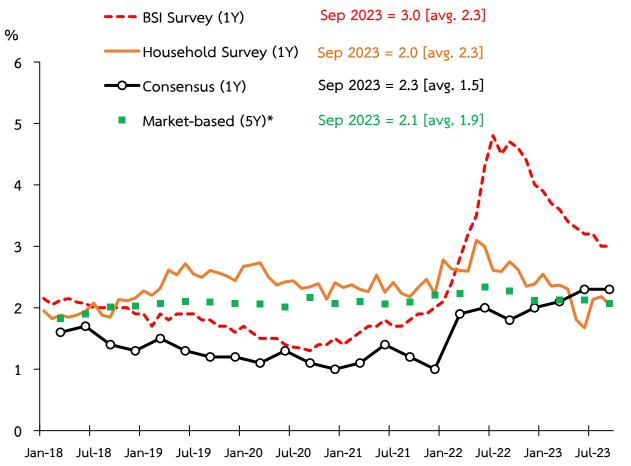
Downside risks

- Slower-than-expected global economic recovery
- There could be more government subsidies to assist with living costs than expected such as subsidies for electricity and retail fuel prices



Short-term inflation expectations have gradually declined, while long-term inflation expectations expectations

Inflation expectations



- Short-term inflation expectations of businesses and households have gradually declined in tandem with the ongoing disinflation process, while economic analysts expect inflation to remain within the target range.
- Medium-term inflation expectations as reflected by financial market data remain well-anchored within the target range

Source: Asia Pacific Consensus Economics, Business Sentiment Survey (BOT), Consumer Confidence Index (Ministry of Commerce)
Note: [] = average since Jan-2018; *forecasted by affine term structure model using yield curve and macroeconomic data



Key monetary policy considerations



Previous MP Forum (31 May 2023)

"The Committee decided to increase the policy interest rate in <u>a gradual and measured manner towards</u>

<u>a level consistent with long-term sustainable growth."</u>



Latest MP Forum (27 September 2023)

"The gradual and measured policy normalization up until this MPC meeting has brought the current policy interest rate to a level consistent with long-term sustainable growth"



Frequently asked question:

"Why did the MPC raise the policy rate when inflation has slowed and growth outlook was revised down?"

"Is this policy rate hike going to be the last? Where is the policy rate heading going forward?"

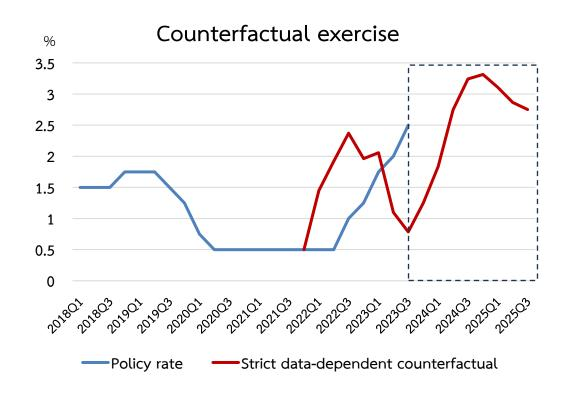
Key principles:

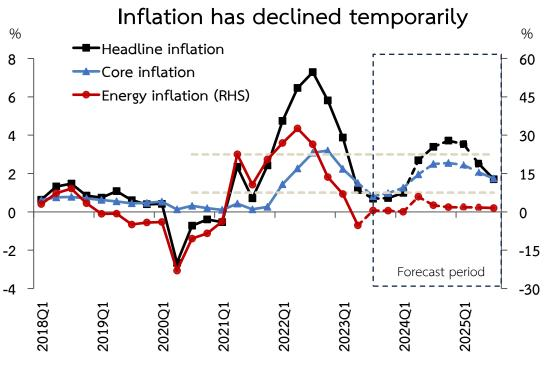
- 1. Outlook-dependent, and look through noise in the data
- 2. Appropriate for the current context and needs
- 3. Wary of the costs associated with prolonged low interest rates



1. The economic recovery would continue in the period ahead

- Monetary policy takes time before its effects are fully transmitted to the economy and thus the policy decision must be based on the assessment of the economic outlook, the latest of which suggests that the economic recovery would continue
- A monetary policy decision that is overly sensitive to incoming data over the short-run would add more uncertainties to the economy, the outlook of which is already subject to many uncertainties
- Inflation targeting = inflation forecast targeting

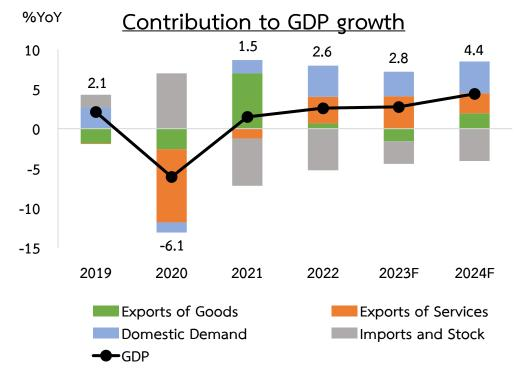




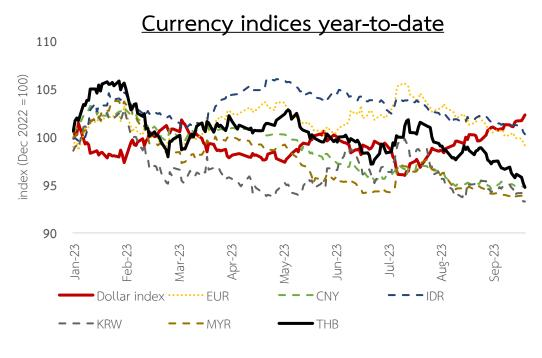


2. There is less need for monetary policy to drive economic growth

- Growth momentum next year is picking up in almost all components thus there is little need to rely on policy to drive growth
- The key risk factor stems from global demand, which the policy rate cannot directly influence
- A neutral rate of interest is appropriate to cushion both upside and downside risks. The policy space should be preserved for future use



Source: NESDC, BOT forecast

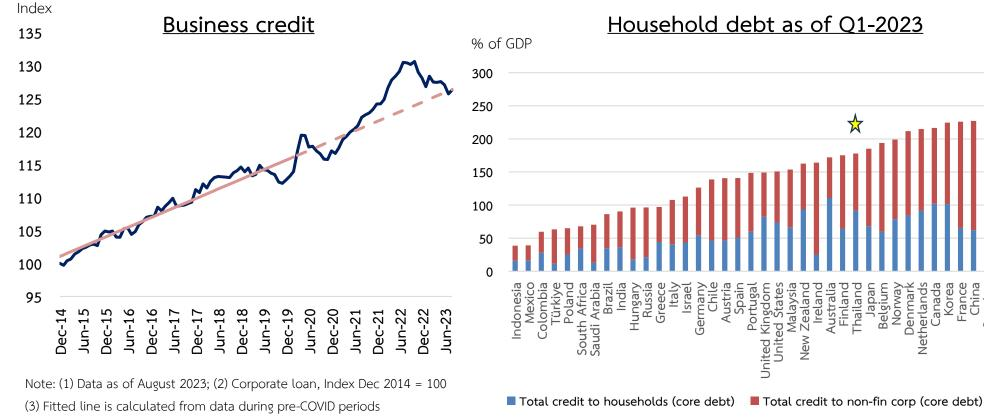




Source: BOT

3. There are costs to keeping interest rates low for long

- The credit lending mechanism has already been heavily utilized during the COVID-19 pandemic and its continued use could be detrimental for financial stability
- Private sector debt levels are already quite high and so spurring more borrowing would result in debt problems over the long run
- Prolonged low interest rates could result in various financial vulnerbilities



Signs of financial vulnerbilities

- Household debt
- Property speculation
- Investment in saving cooperations
- Unrated bonds

Source: Bank for International Settlements



"The Committee assessed that the gradual and measured policy up until this MPC meeting has brought the policy interest rate to a level consistent with long-term sustainable growth. In deliberating monetary policy going forward, the Committee will take into account growth and inflation outlook, including upside risks from government economic policies"

Risks to be monitored:

- Stimulus from government policies
- Impacts of other government measures on inflation
- Continuity of global demand recovery
- Financial market volatilities