

Monetary Policy Forum 1/2024

24 April 2024



(Economic projections as of 9 April 2024)

Growth

Growth continues to be driven by private consumption as cyclical drags gradually decline. Exports and manufacturing sectors are held back by structural headwinds.

Inflation

Inflation would stabilize at a low level due to supply-side factors and government subsidies, and would return to the target range by the end of the year.

Financial Stability


Financial conditions tightened for some groups of SMEs and low-income households. In a broad picture, the tighter financial conditions have not impeded economic activities and the credit mechanism is still functioning in line with economic growth. On financial stability, credit quality deteriorated among some loan types such as auto loans. However, the outstanding of NPLs is not expected to increase sharply.

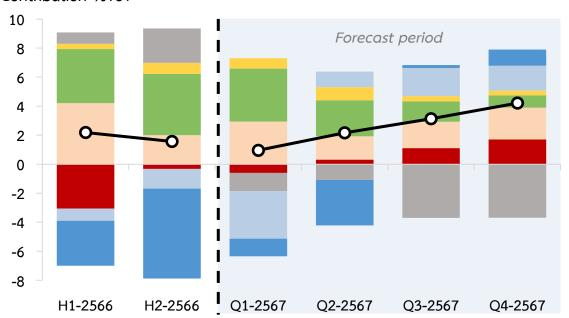


The Thai economy is projected to grow at a higher rate than the previous year.

However, structural headwinds would continue to weigh on economic growth.

GDP growth in 2024 would be driven by private consumption and tourism, and a turnaround in public expenditure and exports of goods





Note: * includes statistical discrepancy or CVM additive error

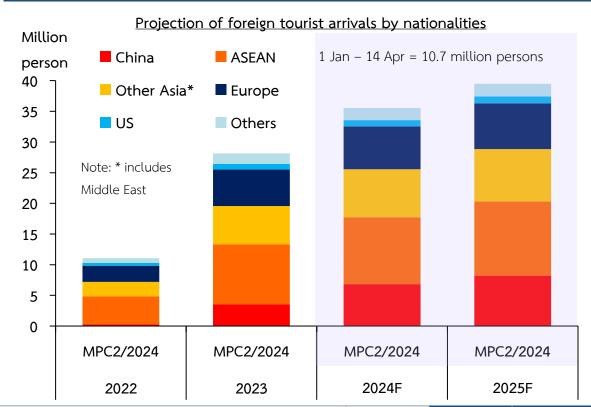
Growth	projections		
%YoY	2023*	2024	2025
GDP Growth	1.9	2.6	3.0
Domestic demand	3.5	3.1	3.1
Private consumption	7.1	3.5	2.9
Private investment	3.2	3.3	3.2
Government consumption	-4.6	1.8	3.3
Government investment	-4.6	1.0	5.0
Export volume of goods and services	2.1	4.2	3.3
Import volume of goods and services	-2.2	3.8	3.5
Current Account (billion U.S. dollars)	7.0	13.0	17.5
Value of merchandise exports (%YoY)	-1.7	2.0	2.8
Value of merchandise exports (%YoY)	-3.1	2.5	3.0
Number of foreign tourists (million persons)	28.2	35.5	39.5

Note: * Outturn



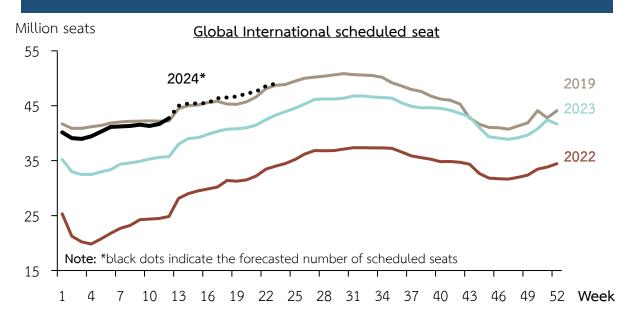
Tourism saw improvements from both foreign tourist arrivals and spending per head, but tourism spending is expected to be more concentrated among certain categories.

Foreign tourist arrivals would be higher than last year



Projection	2023	2024F	2025F
All nationalities (million persons) - o/w Chinese (million persons))	28.2 3.5	35.5 6.8	39.5 8.2
Tourism receipt (trillion baht)	1.0	1.4	1.6

Outlook for number of airline passengers is improving globally



Higher tourism receipt is expected to be concentrated in the hotel and restaurant category

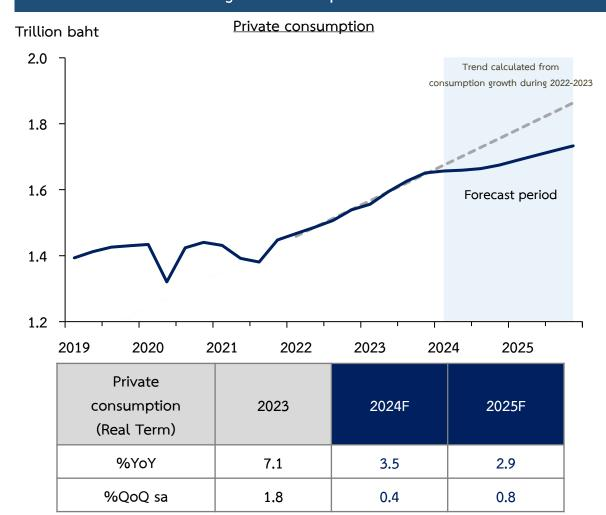
Tourism spending per trip by category

Year	Hotel	Shopping	F&B	Others
2019	28%	24%	21%	27%
2023	36%	19%	23%	22%

Source: Ministry of Tourism and Sports, BOT forecast



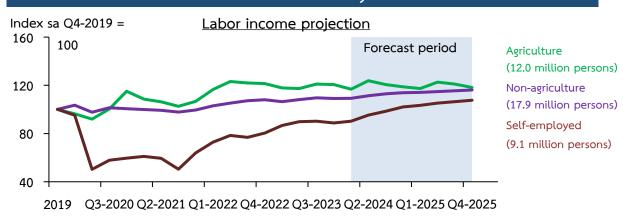
Consumption growth would be in line with past average, slowing down compared to 2023



Note: Past average (2015-2019) = 3.4% (YoY) and 0.9% (QoQ, sa)

Source: NESDC, BOT forecast

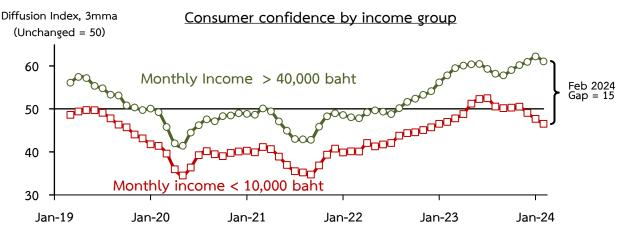
Private consumption growth would be supported by higher total income from the recovery in tourism



Note: 1) Labor income excludes the impact of government policy measures. Nonfarm income in 2019 was 4.5 trillion baht. 2) () = labor force in 2023

Source: National Statistics Office, BOT calculation and forecast

Source: Ministry of Commerce, BOT calculation

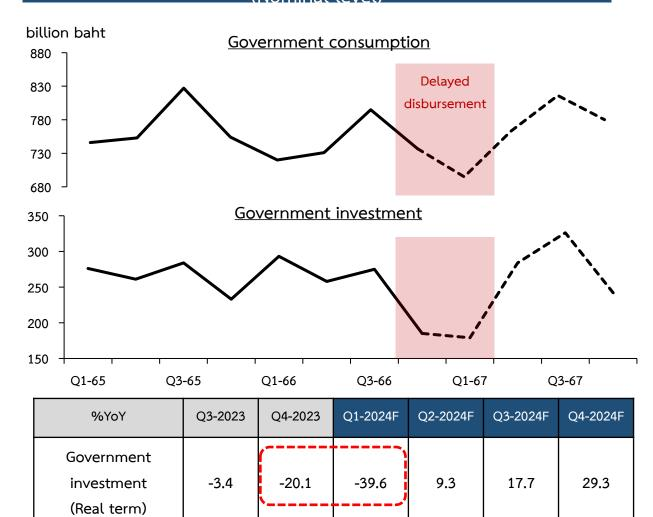


Source: Data value is 3-month moving average. Diffusion index over 50 means consumers are optimistic about the economic conditions (within the confidence interval)



Public expenditure declined sharply in Q1/2024 due to the delayed approval of the FY2024 fiscal budget, but is expected to accelerate throughout the remainder of the year.

Projected government consumption and investment (Nominal level)



- Once the FY2024 fiscal budget comes into effect in April (in accordance with the budget calendar), investment spending by the central government is likely accelerate given the readiness of government agencies who already prepared the procurement process in accordance with the Comptroller General's Department's measure to expedite budget disbursements.
- However, the private sector is concerned about limitations in expediting budget disbursement by government agencies, which could result in public expenditure falling short of the disbursement target.

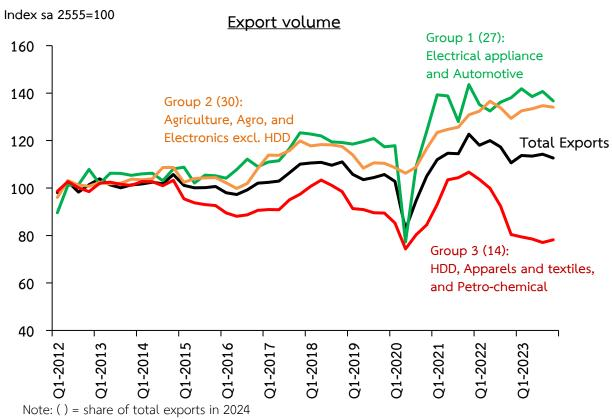
Source: NESDC, BOT calculation 6/20



Exports growth would gradually recover and turn positive in the latter half of this year. However, structural headwinds would weigh on the recovery of certain export goods such as chemical products.

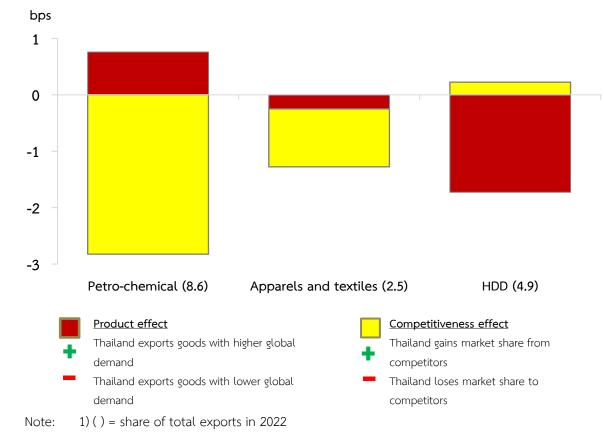
Overall exports would gradually recover but some sectors (14% of total exports) would be affected by structural problems

Some export goods lost their competitiveness because (1) there is less global demand for the product; and (2) loss of market share to competitors



Note: () = share of total exports in 2024 Source: Customs Department, BOT calculation

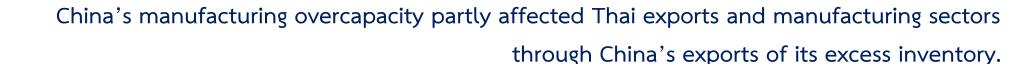
Merchandise exports (value)	2023	2024F	2025F
%YoY	-1.7	2.0	2.8



2) Constant Market Share Analysis (CMSA) is a method of assessing changes in the export structure of each product whereby the product effect reflects changes in commodities composition while the competitiveness effect reflects changes in the market share (compared to 2015-2022)

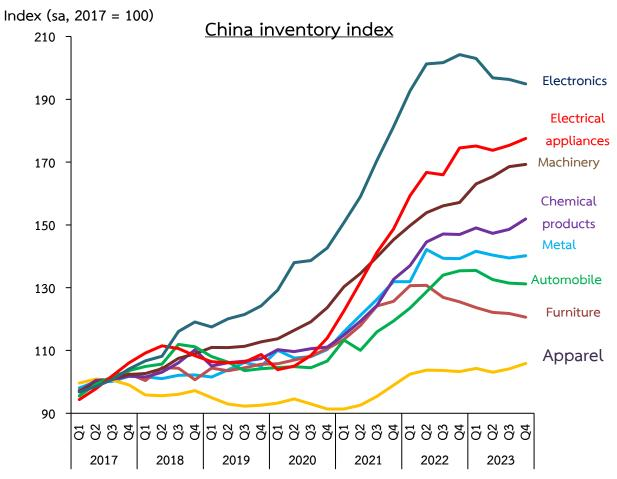
Source: Trade Map, BOT calculation

7/20



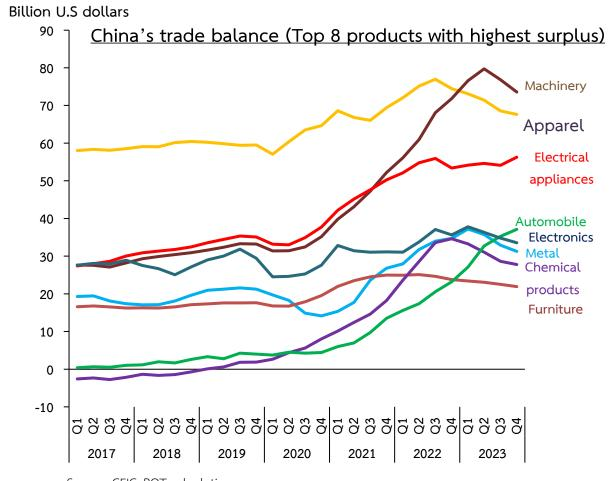


Inventory levels in China increased across many product categories



Source: CEIC, BOT calculation

Products with the highest trade surplus are the same as those with high inventory levels





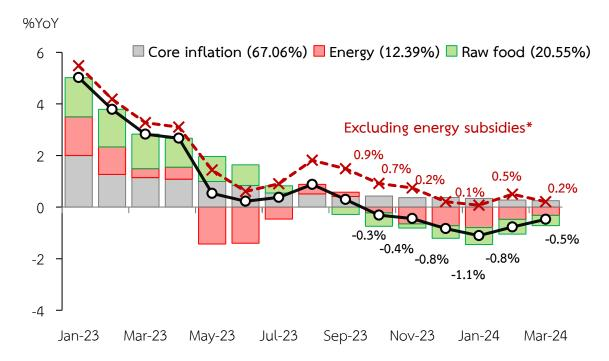
Inflation

- 1. In the near-term, inflation would remain low due to supply-side factors and government subsidies. Inflation is expected to turn positive in May and return to the target range by the end of 2024.
- 2. Competition from imported goods is a structural factor that would keep inflation low going forward.



Headline inflation excluding the effects of energy subsidies remains positive

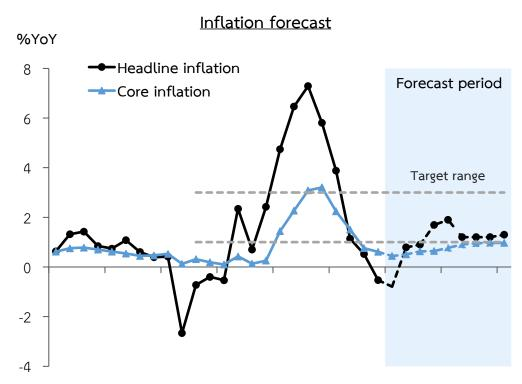
Contribution to headline inflation



Note: () indicates weight in the CPI basket, base year = 2019. *Energy subsidies include diesel and benzene price subsidies by Oil Fuel Funds, excise tax reduction, and electricity subsidies, estimated by assuming that these subsidies were in place during the previous year.

Source: Ministry of Commerce, BOT calculation

Inflation would gradually rise and return to the target range towards the end of this year

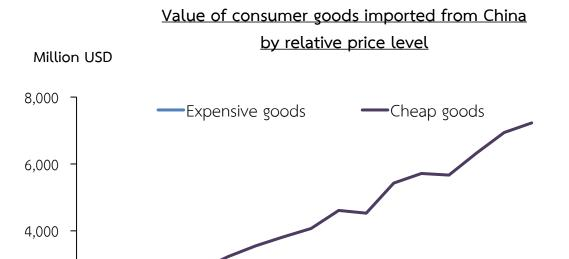


Q1-2018 Q1-2019 Q1-2020 Q1-2021 Q1-2022 Q1-2023 Q1-2024 Q1-2025 Q1-2026

%YoY	2024	2025
Core inflation	0.6	0.9
Headline inflation	0.6	1.3



Value of consumer goods imported from China has been increasing, 80% of which are cheap goods



Note: Consumer goods excluding automobile and mobile phones; expensive and cheap goods classification is based on the comparison between the unit value of goods imported from China and the average unit value of goods imported from all countries

2017

2019

2021

2023

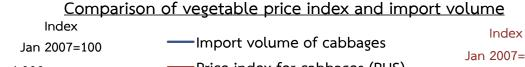
2011

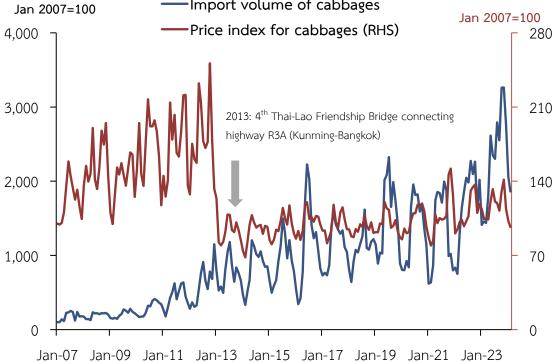
Source: Thai Customs

2007

2,000

60% of vegetables seen prices decline and become less volatile, partly due to increased imports from China since 2013





Note: Vegetables that are expected to be most affected by imports from China and have less price volatility are cabbages, cucumber, mushroom, red onion, etc., which accounts for 58% of vegetables in the CPI basket. Source: Ministry of Commerce and Thai Customs, BOT calculation



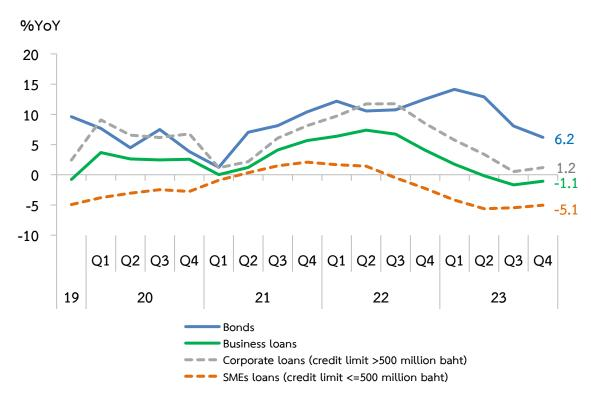
Financial conditions and financial stability

- 1. The overall credit mechanism is still functioning in line with economic growth. Households are still able to obtain new loans and businesses are still able to mobilize funds.
- 2. The debt deleveraging process over the recent period has been gradual and might take some time going forward. Looking ahead, it will be important to support a continuation of the debt deleveraging process as high debt levels could weigh on economic growth over the longer term.
- 3. Keeping interest rates low would contribute to an accumulation of vulnerabilities in the economy. Reducing interest rates could reduce debt burden in the near term, but would result in higher debt levels over the longer term.



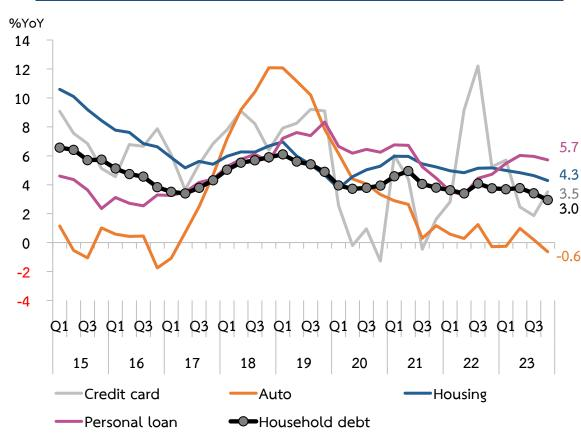


Private credit growth and bond issuance



Note: Corporate bonds exclude those issued by banks, financial companies, and securities company; business loans exclude interbank loans and loans to government Source: BOT

Household debt growth



Note: Personal loan include personal loan under supervision (PLR) and

other consumer loans

Source: BOT

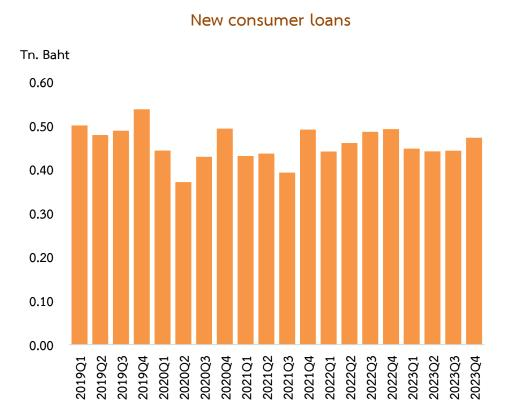


The overall credit mechanism is still functioning in line with economic growth. Businesses and households are still able to obtain new loans, although banks have been more cautious extending loans to some groups of small businesses and low-income households.

Fund raising by businesses

New business loans New bond issuance Tn. Baht Tn. Baht 4.50 0.60 4.00 0.50 3.50 3.00 0.40 2.50 0.30 2.00 1.50 0.20 1.00 0.10 0.50 0.00 0.00 2020Q3 2021Q1 2021Q3 2022Q3 2023Q3 2019Q3 2020Q1 2022Q1 2023Q1 2019Q3 202003 2021Q1 2021Q3 2022Q1 2022Q3 2019Q1 2019Q1 2023Q1

Borrowing by households



Note: New business loans = new business loans from commercial banks

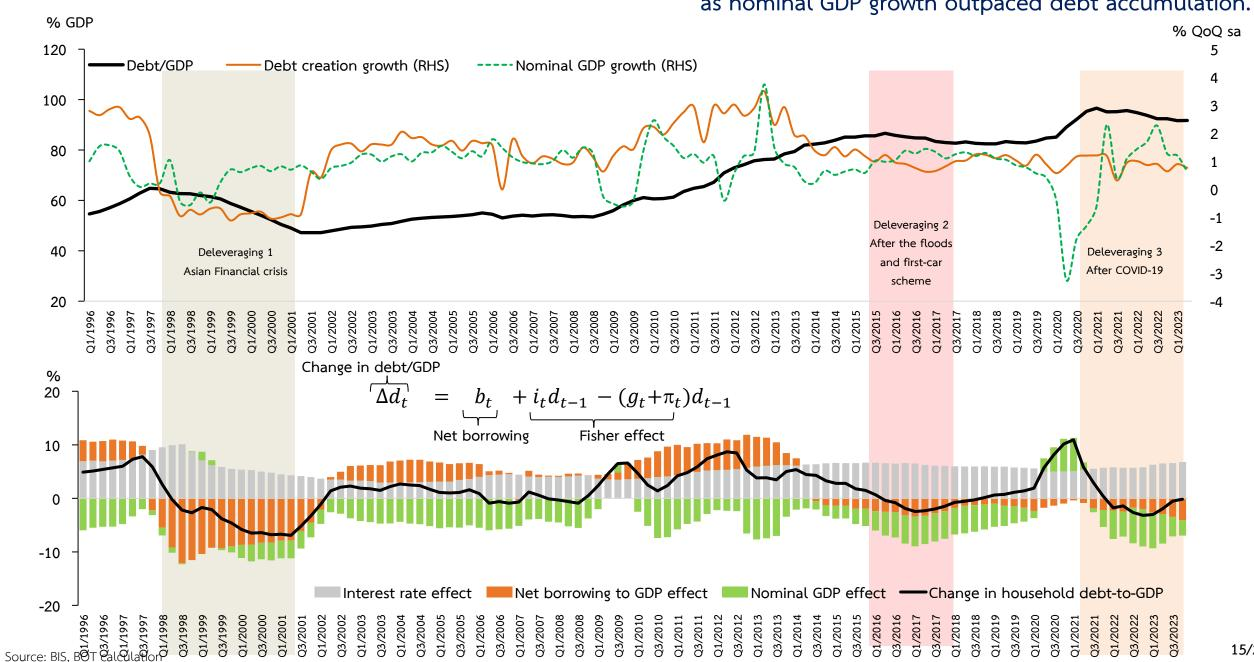
New consumer loans = new consumer loans from commercial banks

New bond issuance = bond issued by non-bank businesses

Source: BOT and ThaiBMA



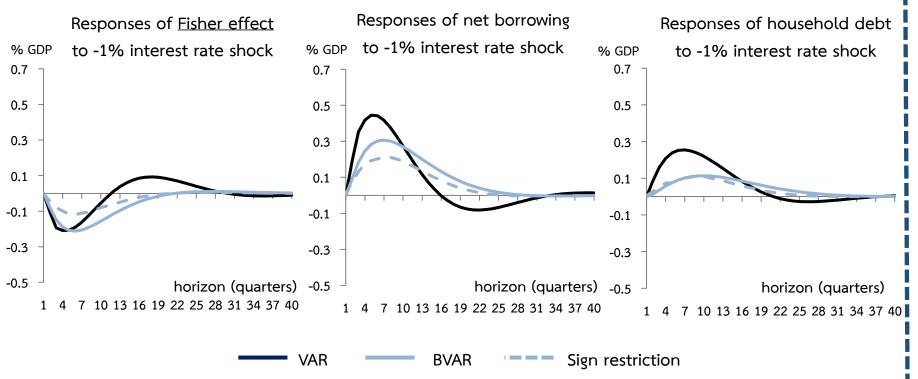
as nominal GDP growth outpaced debt accumulation.



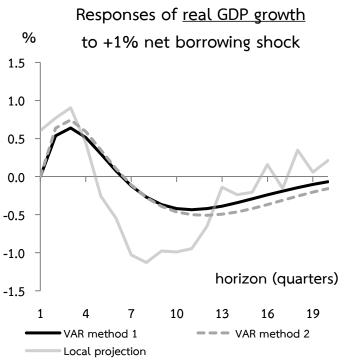


Reducing interest rates help reduce debt burden in the near term, but would result in higher debt levels over the longer term.

Reducing interest rates helps reduce debt burden in the near term, but would result in higher debt levels over the longer term.



High debt levels would weigh on economic growth over the longer term



Note: model specification is based on Fagereng et al. (2022), which uses the variables: output gap + new borrowing + debt service + interest rate (data range: 1994-2023). Method (1) uses the variables: output gap + new borrowing + debt service + Interest rate.

Method (2) uses the variables: output gap + inflation + new borrowing + debt service + Interest rate Local projection method uses inflation, debt service, and interest rate as control variables



Monetary policy decision

Current policy rate fosters macro-financial stability in the longer term, and is considered a robust policy given the risks ahead



Current policy rate fosters macro-financial stability in the longer term, and is considered a robust policy given latest economic and financial developments as well as risks in the period ahead ...

Incoming economic data such as Q1/2024 and early Q2/2024 outturns, which would reflect the impact of structural headwinds on export growth momentum and public expenditure disbursement following the approval of the FY2024 fiscal budget, would allow the policy decision to be grounded on a more comprehensive set of data.

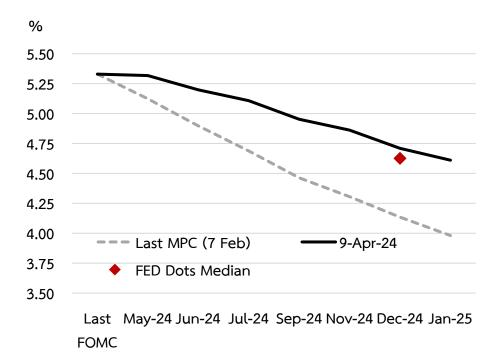
Summary of risks to the growth outlook			
Upside risks	 Foreign tourist arrivals and tourism receipt is higher than expected. Domestic demand growth is stronger than expected, including the effects of government stimulus measures. 		
Downside risks	 Acceleration in government spending following the approval of the FY2024 fiscal budget is less than expected. Positive spillovers from the recovery in global trade on Thai exports might be less than expected due to structural headwinds as well as oversupply in the market. 		



... including exchange rate volatility among regional currencies due to global factors such as the Fed's monetary policy direction and increased geopolitical risks, thus keeping the policy rate on hold at this meeting creates policy optionality.

USD might continue to appreciate for some time

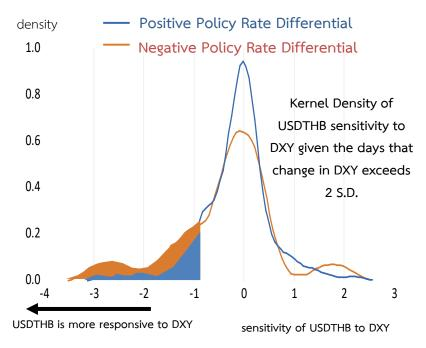
Implied Fed Funds Rate vs Median Dot plots



Source: FOMC dot plot; Bloomberg (as of 9 Apr 24)

The baht exchange rate is more volatile on the depreciation side when interest rate differential is negative

USDTHB sensitivity^{1/} to DXY



Note: ¹/ Average of daily change in USDTHB over daily change in dollar index (DXY) on the same and previous day. Sensitivity is expected to display negative sign. Source: Bloomberg, BOT calculation



The Committee voted 5 to 2 to <u>maintain</u> the policy rate at 2.50 percent. Two members voted to cut the policy rate by 0.25 percentage point

- The Thai economy is projected to grow at a higher rate than the previous year with continued growth momentum amid structural headwinds.
- Inflation would remain subdued from supply-side factors and government subsidies, but is expected to gradually increase towards the target range by the end of 2024.
- Overall financial conditions remain stable. Amount of new loans granted is still growing. Meanwhile, some groups of SMEs and low-income households face tight credit conditions.
- The current policy interest rate is consistent with sustaining economic growth and is conducive to safeguarding long-term macro-financial stability.

The Committee will continue to monitor economic developments particularly the export sector, which could be more affected by structural headwinds, and evaluate the most appropriate course of monetary policy for the growth and inflation outlook going forward.